

HT KAMAKHYA DEVELOPERS


Corporate Office Address:- C-59, Ground Floor, Sector – 63, Noida, UP – 201301 Site Address:- Plot No – LS-1, Sector – P-4, Greater Noida, Gautam Buddha Nagar, U.P.

Website Address:- www.kamakhyadevelopers.com

Email : info@kamakhyadevelopers.com Disclaimer: The information contained in this brochure is for general informational purposes only and does not constitute an offer or contract. While every effort has been made to ensure the accuracy of the information provided, it is subject to change without notice. The developer, agents, and associates are not responsible for any errors, omissions, or inaccuracies in the content. Interested parties are advised to independently verify all details and consult with legal and financial professionals before making any decisions. Availability, pricing, and features are subject to change based on market conditions and other factors. The Images shown in the brochures are only for visual representation.







CROSS

SUCCESS STARTS FROM THE FIRST STEP

A RICH LEGACY

At Kamakhya Developers, our story is one of passion, innovation, and unwavering commitment to excellence. Our legacy is built on a foundation of innovation, superior craftsmanship, and an unwavering commitment to quality. With over 1000+ satisfied customers, our projects stand as a testament to our ability to exceed expectations, turning visions into architectural landmarks.

15 YEARS Matchless Legacy **10.50** LACS SQFT Completed Projects







LOCATION BEYOND COMPARISON

In real estate, location is everything and this project is perfectly positioned to offer the best of both worlds. Situated in a thriving community, it provides unparalleled access to key transport hubs and essential amenities.



20 mins to Jewar Airport




5 minutes to Expo Centre & Metro Stations



5 mins to Yamuna Expressway

Walking distance to Hospitals, Schools, and Shopping Zones







VARIETY OF **RETAIL SPACES**

A WIDE VARIETY OF POTENTIAL BUSINESS **OPPORTUNITIES AND ATTRACTIONS**


Kamakhya Crosswalk offers a wide range of retail spaces to meet all your needs. Whether it's quick-service restaurants, grocery stores, medical shops, salons, boutiques, or laundry services, this place has it all. It's a convenient spot for daily essentials and weekend outings, whether you're grabbing a bite, running errands, or enjoying some shopping.



CROSSWALK

A CENTRAL LANDMARK

Located in the heart of Greater Noida, Kamakhya Crosswalk is set to become a key landmark. It's surrounded by major commercial centers, a city park, hospitals, a golf course, and top schools. Its central location makes it easily accessible and convenient, placing it at the core of both business and leisure activities. As Greater Noida grows, Kamakhya Crosswalk will be a central hub for residents and visitors.







ROOFTOP RESTAURANT

A FANTASTIC DINING EXPERIENCE AT ROOFTOP OVERLOOKING CITY'S DYNAMIC SKYLINE

Kamakhya Crosswalk offers a unique experience with its rooftop bar and lively weekend parties, making it a great place to relax and have fun. You can enjoy a short walk to this vibrant spot, unwind with family and friends, or treat yourself to a weekend getaway. With a variety of multi-cuisine restaurants, there's something to please every palate, making it perfect for casual outings or special occasions.



A FORTRESS OF SAFETY AND COMFORT

- **24/7 Security:** Constant security presence and advanced CCTV systems keep you safe.
- **High-Speed Lifts & Escalators:** Easy and quick movement throughout the building.

CROSSWALK

- Prime Location: Located on a 24-meter-wide road for great visibility and easy access.
- **Optimized Retail Zones:** Retail spaces designed for maximum business efficiency.
- Safety & Sophistication: A perfect blend of modern safety features and refined design





GREATER NOIDA'S BIGGEST SHOPPING MARKET
















SPECIFICATIONS

IT'S BUSINESS SPLENDOR AND GRANDEUR AT ITS BEST

Business Gate embodies magnificence, with every corner reflecting its grandeur. Designed with the discerning business mind and passionate soul in mind, this space inspires big dreams. It's equipped with exceptional features to streamline your business journey, making it the perfect venue to host clients. Establishing your business here promises to reward you in countless ways.



BANQUET HALL
ROOFTOP RESTAURANTS
GYMNASIUM
4 HIGH SPEED ELEVATORS &
ESCALATORS FOR RETAIL
BACKLIT NAME BOARDS OF STANDARD SIZE FOR EACH SHOP
FIRE FIGHTING SYSTEMS FOR
PARKING & COMMON AREA

SHOPS SHOWROOMS

LED LIGHTING FOR EXTERNAL

FACADE


COMMON SHIFTING AREA AT

GROUND FLOOR LOBBY

EXCELLENT 24*7 SECURITY

MAINTENANCE BY PROFESSIONAL AGENCY PARKING CHEMICALLY TREATED PLASTER CONCEALED ELECTRICAL SERVICES 3 PHASE MSEB METER WITH SEPARATE MCB & ELCB UNIT SHOP GLASS ENTRY GATE FRONT ELEVATION WITH ACP

GENERATOR BACKUP FOR COMMON AREAS INCLUDING ESCALATOR'S AND ELEVATOR'S CONCEALED PLUMBING SERVICES WITH BRANDED CP & SANITARY FITTINGS VITRIFIED TILES IN SHOPS DESIGNER TILES IN COMMON TOILETS AMPLE PARKING SPACE FOR SHOPPERS AND VISITORS, ENABLING SMOOTH DRIVE-IN AND DRIVE-OUT





				INDIVIDUAL UNITS	COVERED AREA
					(IN SQFT)
INDIVIDUAL UNITS	COVERED AREA	SUPER AREA		SHOP G1	254.86
				SHOP G2	: 241.94
	(IN SQFT)	(IN SQFT)		SHOP G3	248.65
			EWIB	SHOP G4	248.65
SHOP LG1	267.02	534.03		SHOP G5 SHOP G6	248.65 248.65
SHOP LG2	269.96	539.92		SHOP G0	248.65
SHOP LG3	269.96	539.92		SHOP G8	257.69
SHOP LG4	269.96	539.92		SHOP G9	204.25
				SHOP G10	234.45
SHOP LG5	269.96	539.92		SHOP G11	242.19
SHOP LG6	269.96	539.92		SHOP G12	242.19
SHOP LG7	269.96	539.92		SHOP G13 SHOP G14	242.19 242.19
SHOP LG8	477.75	955.50	HORMOD DOW AV KOMOD DOW AV KOMOD DOW AV	SHOP G15	234.45
SHOP LG9	269.96	539.92		SHOP G16	170.74
SHOP LG10	468.91	937.81		SHOP G17	256.12
SHOP LG11	484.38	968.76		SHOP G18	256.12
SHOP LG12	484.38	968.76		SHOP G19	256.12
SHOP LG13	484.38	968.76	31 32 32 <u>32</u> 51 51	SHOP G20	269.23
SHOP LG14	484.38	968.76		SHOP G21 SHOP G22	240.35 227.45
SHOP LG15	614.78	1229.55		SHOP G22 SHOP G23	254.88
				SHOP G24	256.12
SHOP LG16	193.51	387.02		SHOP G25	256.12
SHOP LG17	278.88	557.76		SHOP G26	170.74
SHOP LG18	278.88	557.76		SHOP G27	170.74
SHOP LG19	278.88	557.76		SHOP G28	242.19
SHOP LG20	278.88	557.76		SHOP G29 SHOP G30	242.19 242.19
SHOP LG21	281.57	563.14		SHOP G30 SHOP G31	242.19
SHOP LG22	499.80	999.61		SHOP G32	226.38
SHOP LG23	278.88	557.76		SHOP G33	222.08
SHOP LG24	278.88	557.76		SHOP G34	222.85
SHOP LG24	193.51	387.02		SHOP G35	242.19
			24 ML MIDE BOYD	SHOP G36	242.19
SHOP LG26	170.74	341.49	ANDE ROYO	SHOP G37	242.19
SHOP LG27	484.38	968.76		SHOP G38 SHOP G39	242.19 145.87
SHOP LG28	484.38	968.76		SHOP G39 SHOP G40	234.45
SHOP LG29	484.38	968.76		SHOP G41	242.19
SHOP LG30	1155.70	2311.40	GROUND FLOOR PLAN	SHOP G42	242.19
				SHOP G43	242.19
TOTAL	11276.964	22553.929		SHOP G44	242.19
				SHOP G45	234.45
				TOTAL	10616.74
			KALEXA EXALEXA EXALEXA EXALEXA EXALE		

SUP	
//N	SQFT)
	09.73
	.83.88 .97.30
	97.30
	.97.30
	97.30
	97.30
5	15.38
4	08.49
	68.91
	84.38
	84.38
	84.38
	.84.38 .68.91
	41.49
	512.23
	12.23
	12.23
	38.46
4	80.70
4	54.91
	609.76
	12.23
	512.23
	41.49 41.49
	84.38
	.84.38
	84.38
	.84.38
4	52.76
	44.17
4	45.70
	84.38
	84.38
	84.38
	84.38
	91.74 68.91
	.84.38
	.84.38
	84.38
	84.38
4	68.91
212	223.49

	INDIVIDUAL UNITS	COVERED AREA	SUPER
		(IN SQFT)	(IN SC
A A A A A A A A A A A A A A A A A A A	SHOP 101	248.12	496.:
	SHOP 102	248.65	497.
	SHOP 103	248.65	497.
anna anna	SHOP 104	248.65	497.
	SHOP 105	248.65	497.
	SHOP 106	248.65	497.
	SHOP 107	248.65	497.
	SHOP 108	257.69	515.
	SHOP 109	49.55	99.1
	SHOP 110	204.25	408.4
	SHOP 111	234.45	468.
	SHOP 112	242.19	484.
	SHOP 113	242.19	484.
ACTIVACIONAL ACTIVACIONAL ACTIVACIONAL ACTIVACIONAL ACTIVACIONAL	SHOP 114	242.19	484.
	SHOP 115	242.19	484.
	SHOP 116	234.45	468.
	SHOP 117	170.74	341.4
	SHOP 118	256.12	512.
	SHOP 119	256.12	512.
	SHOP 120	256.12	512.
	SHOP 121	256.12	512.
	SHOP 122	253.50	507.
	SHOP 123	227.45	454.
	SHOP 124	254.88	509.
	SHOP 125	256.12	512.
	SHOP 126	256.12	512.
	SHOP 127	170.74	341.4
	SHOP 128	170.74	341.4
11 I I I I I I I I I I I I I I I I I I	SHOP 129	242.19	484.
	SHOP 130	242.19	484.
	SHOP 131	242.19	484.
and the second sec	SHOP 132	242.19	484.
	SHOP 133	226.38	452.
	SHOP 134	222.08	444.
	SHOP 135	222.85	445.
	SHOP 136	242.19	484.
CYON SOM IN YZ	SHOP 137	242.19	484.
	SHOP 138	242.19	484.
	SHOP 139	242.19	484.
15555	SHOP 140	145.87	291.
	SHOP 141	234.45	468.
FIRST FLOOR PLAN	SHOP 142	242.19	484.
	SHOP 143	242.19	484.
	SHOP 144	242.19	484.
	SHOP 145	242.19	484.
	SHOP 146	234.45	468.
	TOTAL	10666.293	21322

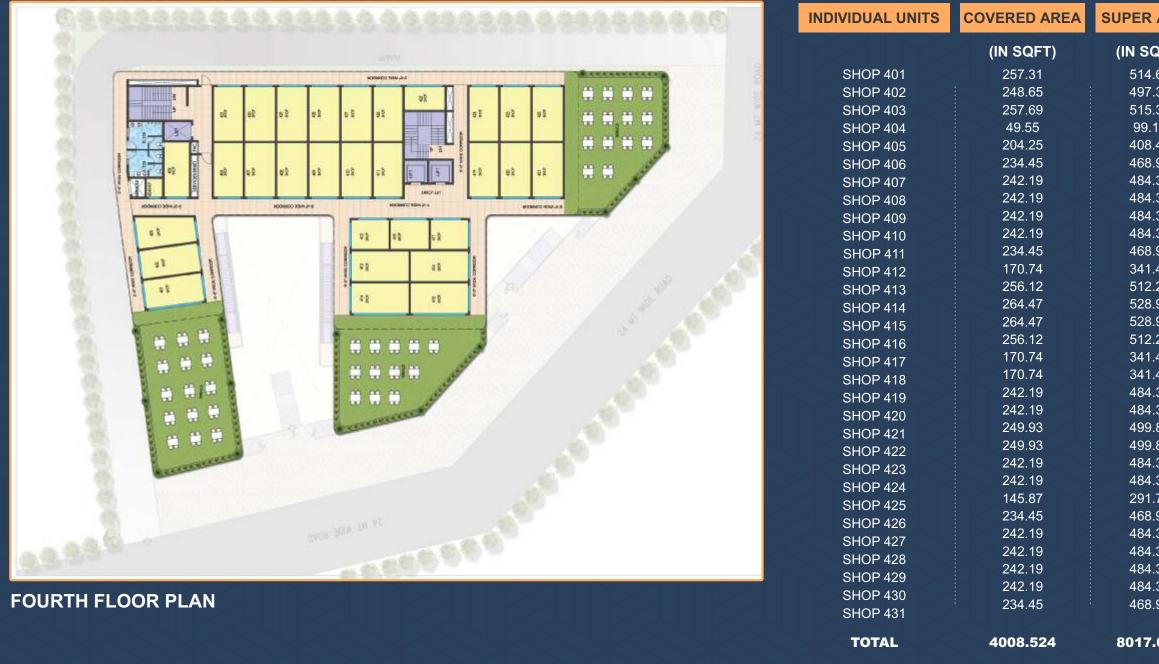


NDIVIDUAL UNITS	COVERED ARE
	(IN SQFT)
SHOP 201	248.12
SHOP 201 SHOP 202	248.65
SHOP 203	248.65
SHOP 204	248.65
SHOP 205	248.65
SHOP 206	248.65
SHOP 207	248.65
SHOP 208	257.69
SHOP 209	49.55
SHOP 210	204.25
SHOP 211	234.45
SHOP 212	242.19
SHOP 213	242.19
SHOP 214	242.19
SHOP 215	242.19
SHOP 216	234.45
SHOP 217	170.74
SHOP 218	256.12
SHOP 219	256.12
SHOP 220	256.12
SHOP 221	256.12
SHOP 222	253.50
SHOP 223	227.45
SHOP 224	254.88
SHOP 225	256.12
SHOP 226	256.12
SHOP 227	170.74
SHOP 228	170.74
SHOP 229	242.19
SHOP 230	242.19
SHOP 231	242.19
SHOP 232	242.19
SHOP 233	226.38
SHOP 234	222.08
SHOP 235	222.85
SHOP 236	242.19
SHOP 237	242.19
SHOP 238	242.19
SHOP 239	242.19
SHOP 240	145.87
SHOP 241	234.45
SHOP 242	242.19 242.19
SHOP 243	242.19
SHOP 244 SHOP 245	242.19
SHOP 245 SHOP 246	234.45
3HOF 240	234.45
TOTAL	10666.293

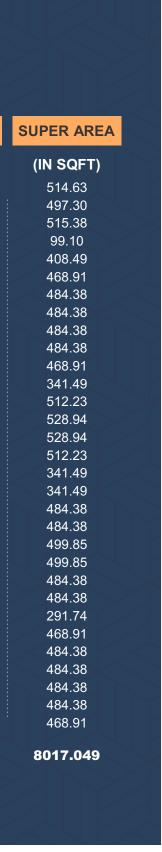
5300

22.587

SUP	PER AREA
<i>/</i> //	N SQFT)
\sim	
	496.24 497.30
	497.30
	497.30
	497.30
	497.30
	497.30 515.38
	99.10
	408.49
	468.91
	484.38
\sim	484.38 484.38
	484.38
	468.91
	341.49
	512.23
	512.23 512.23
	512.23
	507.00
	454.91
	509.76
	512.23 512.23
	341.49
	341.49
	484.38
	484.38
	484.38 484.38
	452.76
	444.17
	445.70
	484.38
	484.38 484.38
	464.36 484.38
	291.74
	468.91
	484.38
	484.38 484.38
	484.38
	468.91
21	332.587

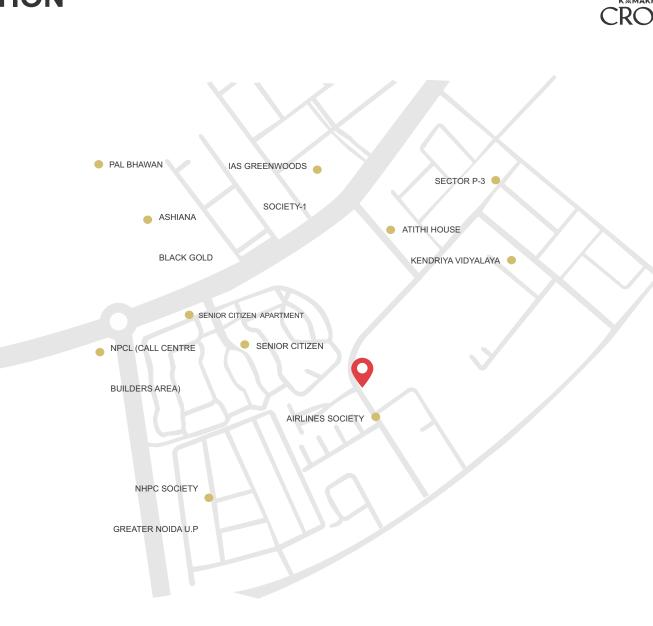


9 2 2 2 2 2 2 2 2 2 2 2 2 2 2 2 2 2 2 2	INDIVIDUAL UNITS	COVERED A
		(IN SQFT
100000 100.44	SHOP 501	257.31
	SHOP 502	248.65
	SHOP 503	257.69
	SHOP 504	49.55
	SHOP 505	204.25
	SHOP 506	234.45
	SHOP 507	242.19
	SHOP 508	242.19
	SHOP 509	242.19
a 2 a 2 a 2 a 2 a 2 a 2 a 2 a 2 a 2 a 2	SHOP 510	242.19
	SHOP 511	234.45
	SHOP 512	170.74
	SHOP 513	256.12
	SHOP 514	264.47
KORADO DAN AN	SHOP 515	264.47
	SHOP 516	256.12
	SHOP 517	170.74
	SHOP 518	170.74
	SHOP 519	242.19
	SHOP 520	242.19
	SHOP 521	249.93
	SHOP 522	249.93
2 hourses	SHOP 523	242.19
	SHOP 524	242.19
	SHOP 525	145.87
DADIE SOLA DE VI	SHOP 526	234.45
	SHOP 527	242.19
	SHOP 528	242.19
	SHOP 529	242.19
FIFTH FLOOR PLAN	SHOP 530	242.19
	SHOP 531	234.45
	TOTAL	4008.52





LOCATION



20 mins to Jewar Airport 5 mins to Yamuna Expressway 5 minutes to Expo Centre & Metro Stations Walking Distance to Hospitals, Schools, and Shopping Zones



